


# Myth Mania

We need your help! We found some mythological creatures we have never seen before. We need your help naming them! We also need your help finding out where they live, and what they like to eat! When you finish, color the creatures in!



### **Fantastic Fort**

No Land-of-Make-Believe is complete without a fort! Forts are the best because they can be used for so many different things. They can protect your kingdom, or they can be a secret hideout to hide away from monsters. They can also be used as a fun place to eat snacks and read your favorite stories. Forts can be made with just a few items around the house!

#### **MATERIALS**









#### **INSTRUCTIONS**




Find a nice spot in your home to set up your fort. Find a spot that does not block any doors or hallways.



Arrange the chairs in a square.

Make sure the backs of the
chairs face inside the fort.



Drape a sheet or blanket over each pair of chairs. This will create the walls.

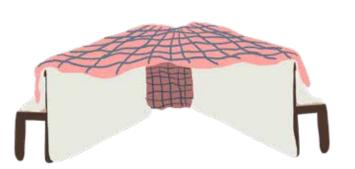


Secure the sheets by weighing the edges down with heavy books/clothespins, or binder clips.

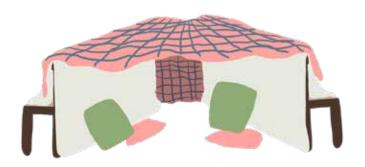
#### **FAST FACT**

The largest blanket fort ever made was 6,736 square feet!

Afterwards, all of the blankets were donated to homeless charities!



Add a large sheet/blanket on top of your fort. This will create the roof.



Fill your fort with more blankets/ sheets and pillows to lay on.

KEEP IT GOING!
Experiment using
different furniture
to build the walls of
your fort. Or even
use a corner of a
room!

#### **HOW TO USE**

The fun that you can have in a blanket fort is endless! You can play pretend and imagine you must defend your kingdom from an evil dragon! Or you can pretend it is a shelter to brave a scary storm! Or you can relax with lots of good books, movies, and snacks!

## Write Your Own Fairytale

Write your own fairytale by filling in the answers below.

After you fill in the answers, flip the page, and fill in the blanks with your answers. Read your story out loud!

Type of Person:	
Name:	
Noun:	
Place:	
Creature:	
Sound:	
Feeling:	
Verb:	
Adverb ending in -ly:	

# Write Your Own Fairytale

Or	ice upon a time there	e was a				
		TYPE OF PERSON				
named	named who lived in the kingdom of					
	NAME					
. While on a walk in the enchanted,						
NOUN				PLACE		
they saw a	 CREATURE	The		_ stepped on		
	CREATURE	CREA	TURE			
a thorn bush, a	nd loudly yelled, "_		!"			
		SOUND		NAME		
wasn't So they went up to the,						
	ELING	CREATURE				
and removed	the thorn from the cr	eature. The two	became	friends, and		
all the way back to the kingdom.						
	The two lived		after!			
ADVERB						

The End.



Boredom Busters Bitez is an extension of our previous publication, Boredom Busters. Instead of one large publication, we will release three different Boredom Buster activities each day. Every day will have a different theme. Visit this page this page each day, download the activity file, and print them out!

The themes for this week are: In the Garden, Mindfulness, Make-Believe, Pond-Life, and Jam Out!

For more resources and activities for children, please visit buckslib.org

